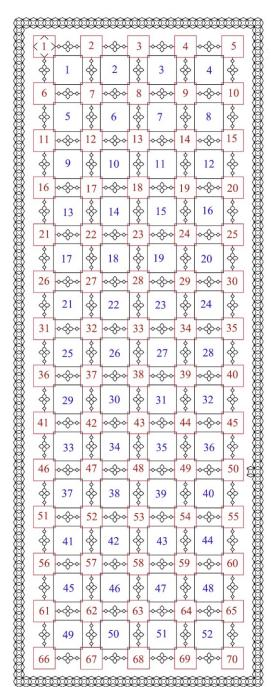
TINY TREASURES Rectangle - Part 7





Extracts from Part 7 Rectangle worked in DMC Coloris on 14 count Aida

I hope you enjoy Part 7.

If you have any queries please contact: lizalmond@blackworkjourney.co.uk

Tiny Treasures Rectangle Design Part 7 – Colour and Black and Gold

Rectangular design suitable for framing or a runner. This design is less complicated than the square design.

Design area: 9.86 x 26.43 inches

Stitches: 138 x 370

Material:

Zweigart 28 count evenweave or 14 count Aida,

15 x 33 inches

25 count Lugana Material size: 17 x 35 inches

70 Flower motifs

52 Pattern blocks

1 border and 120 mini links

Total: 243 Tiny Treasures

Threads: Information about the threads required in on the Keys attached to the back of Part 1 and also in FR0159 Introduction.

Stitches used:

Back stitch, one strand of floss

Cross stitch two strands of floss

Evenweave: stitches are worked over 2 threads unless the pattern


indicates otherwise.


Cross stitch: stitches are worked over one block unless the pattern indicates otherwise.

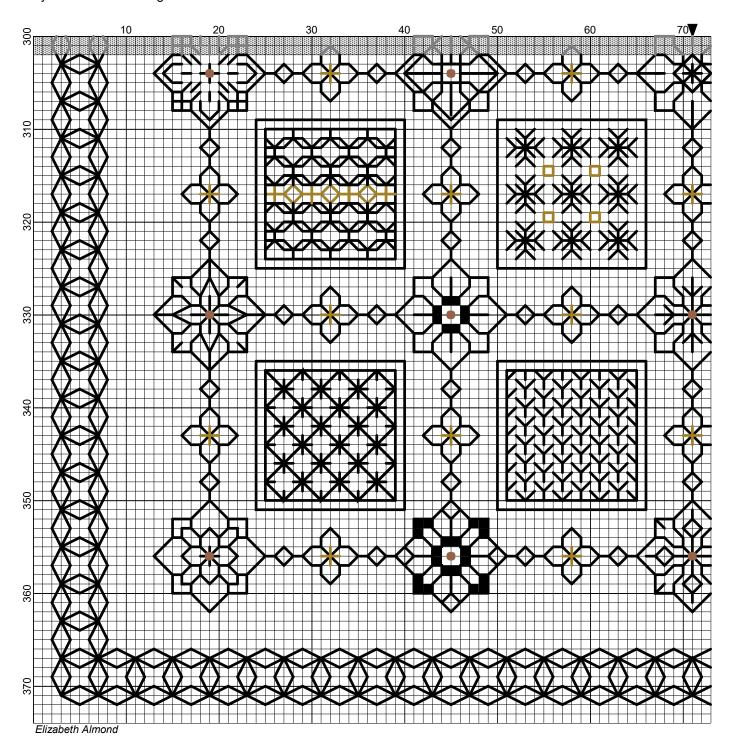
Work Rectangular Design as follows:

Complete any unfinished blocks from previous blocks Continue the border using one strand of floss.

Add beads after the whole embroidery has been completed.








'Tiny Treasures' Variation

Create a simple sampler using the flower motifs from 'Tiny Treasures'. Each flower can be a different colour as shown in Margaret's interpretation or use just two of your favourite colours!



Margaret's variation worked on 14 count Aida

Design Area: 5.57 x 5.57 inches, 78 x 78 stitches





Two other samplers have been developed from 'Tiny Treasures'. They are CH0385 Colour Clematic and CH0386 Copper Clematis. These can be found in 'Charts' in Blackwork Journey.

